

QUALITY & VERSATILITY

REDEFINING The Bathroom













LONGEVITY

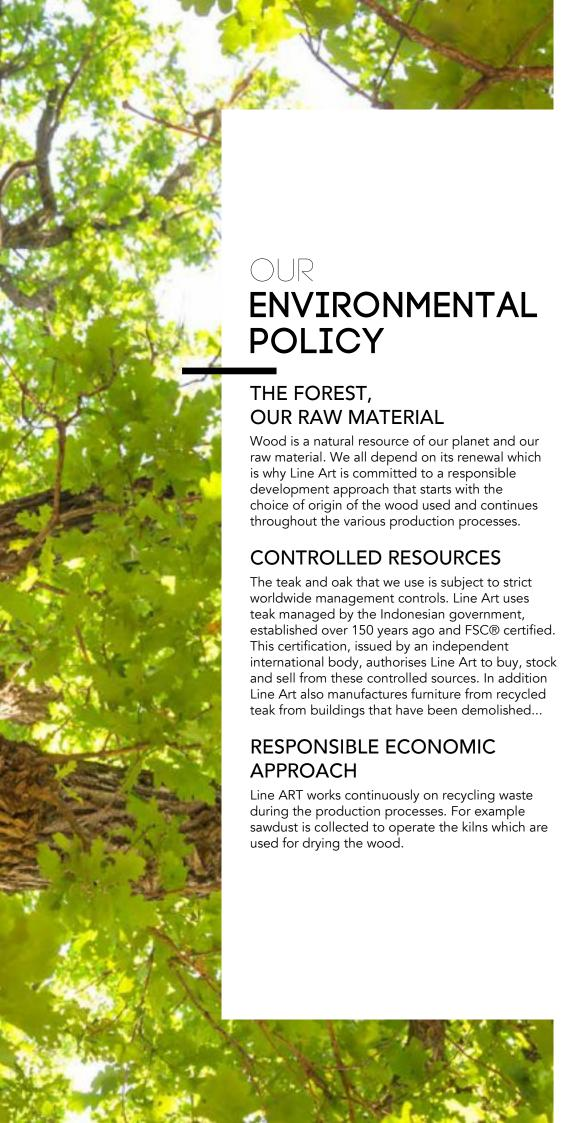
As bathroom furniture made from inferior wood is unsuited to moisture Line Art is extremely careful in the choice of raw material using solid oak and teak for their aesthetic and long lasting qualities. Only 'Blum' high quality hinges and drawer mechanisms are selected together with 'Camar' wall brackets.

SENSUALITY

Sourced from sustainable managed forests, teak and oak are living materials with a sensual feel. The attractive colour and markings of the wood and stone further enhance this natural product. Carefully thought out Line Art furniture is designed to add to the experience of everyday living.

KNOW HOW

Line Art combines traditional techniques and technological innovation to ensure high quality standards in manufacturing. Allowing for the natural movement in the wood due to changes in humidity the furniture is assembled using mortice and tenon joints whilst the shelves and the rear of the units are made from a wood veneer.



PASSIONATE | Control | Co

Functionality, form and clean lines are the hallmark of Line Art designs.

For over 19 years the company has created timeless designs from solid wood. Origin for example was created by the Mareel brothers whilst La Cabine was conceived by a newly formed company called Piks Design.





Oak is one of the most sought after of woods grown in our temperate European climate being both durable and resistant to damage. It is an ideal wood for high quality cabinet making having first been steamed at a high temperature to ensure stability.

Colour variations and wood graining should not be considered as imperfections as they are part of the charm and natural character of this material.



12

CURVE × NEW ×



28

MINIMAL



44

BELT



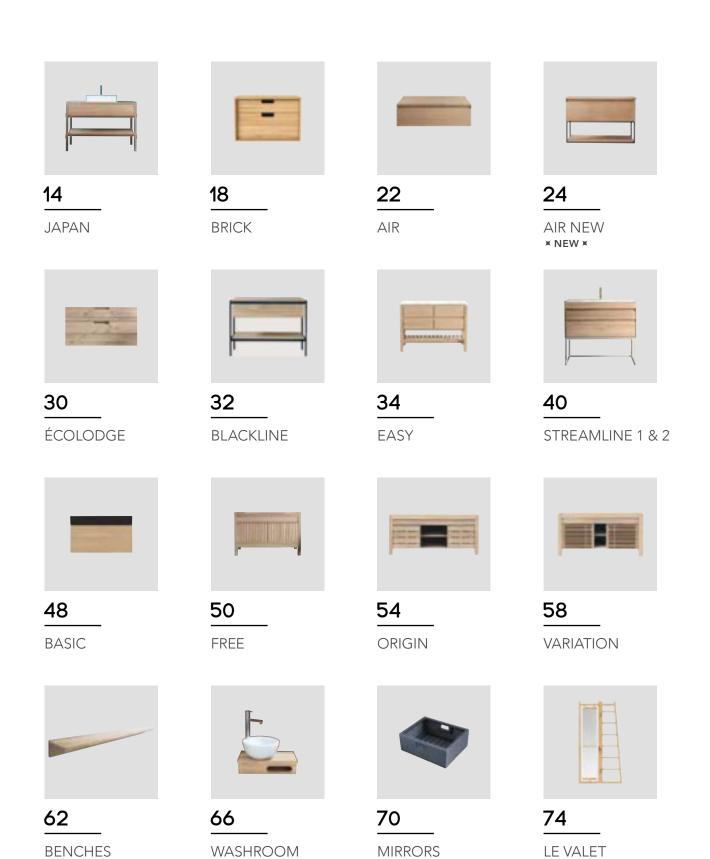
60

NATURE



76

LA CABINE



& ACCESSORIES

BASIN UNITS

& STORAGE



9 FINISHES

Line Art offer a choice of 9 oiled finishes. This treatment not only allows the furniture to be customised but also protects it from water splashing and fluctuations in temperature.

These colours are only a guide, please see oak sample finishes



CHARCOAL CHARCOAL



CHOCOLATE CHOCOLAT



SILVER GREY SILVER GREY



GREIGE GREIGE



NATURAL OIL HUILÉ NATUREL



NATURAL LIMEWASHED CHÊNE NATUREL CERUSÉ BLANC



LIMEWASHED CHÊNE CERUSÉ BLANC



GREY
GRIS MOYEN



BLACK NOIR



CARE OF YOUR SOLID WOOD

Your solid wood furniture is a unique piece which requires careful and regular cleaning and maintenance with the appropriate products.

Line Art offers 2 types of wood: Teak and Oak.

We recommend the following:

- Avoid leaving liquids on any flat surfaces and wipe water splashes away after use.
- Avoid the use of corrosive or acid based cleaning products.
- Clean the furniture regularly with the appropriate products

OAK FURNITURE – OILED FINISHES

- For regular cleaning please use a mild soap ref: 0005S.
- To care and preserve the surface of the wood a refreshing oil ref: 0006 can be used once or twice a year.

We are unable to accept responsibility if inappropriate cleaning products have been used.







3 SIZES OF BASIN UNITS
OPTION OF WOOD OR STONE
COUNTERTOPS
CHOICE OF 9 OILED FINISHES

CURVE

2 DRAWER UNIT WITH SHELF AND BLACK METAL BASE 80 CM

L80 x D46 x H81cm

Ref. 5.14.000

TO BE COMPLETED WITH A WOOD OR STONE COUNTERTOP D46 x H3 cm

Solid Oak

Ref 5.14.500

Bluestone

Ref 5.14.500 PB

Exotic Black

Ref 5.14.500 EB

Anstrude

Ref 5.14.500 A

White Carrara

Ref 5.14.500 BC



2 DRAWER UNIT WITH SHELF AND BLACK METAL BASE 100 CM

L100 x D46 x H81cm

Ref. 5.14.005



2 DRAWER UNIT WITH SHELF AND BLACK METAL BASE 120 CM

L120 x D46 x H81cm

Ref. 5.14.010

TO BE COMPLETED WITH A WOOD OR STONE COUNTERTOP

D46 x H3 cm

Solid Oak

Ref 5.14.505

Bluestone

Ref 5.14.505 PB

Exotic Black

Ref 5.14.505 EB Anstrude

Ref 5.14.505 A

White Carrara

Ref 5.14.505 BC

TO BE COMPLETED WITH A WOOD OR STONE COUNTERTOP

D46 x H3 cm

Solid Oak

Ref 5.14.510

Bluestone

Ref 5.14.510 PB

Exotic Black

Ref 5.14.510 EB

Anstrude

Ref 5.14.510 A White Carrara

Ref 5.14.510 BC



SOLID OAK



BLUESTONE



EXOTIC BLACK



ANSTRUDE



WHITE CARRARA





3 SIZES OF BASIN UNITS
OPTION OF 1 OR 2 DRAWERS
OPTION OF WOOD OR STONE
COUNTERTOPS
CHOICE OF 9 OILED FINISHES

JAPAN



1 DRAWER UNIT WITH SHELF

L $104 \times D 55 \times H 82 \text{ cm}$ (unit width 102 cm) **Ref. 512005**

L 124 x D 55 x H 82 cm (unit width 122 cm) **Ref. 512010** Option of 1 or 2 basins



2 DRAWER UNIT

L $104 \times D 55 \times H 82$ cm (unit width 102 cm) **Ref. 512005-1**

> Option of 9 finishes Accessories & Storage p62 – 73



Natural oil finish









1 DRAWER UNIT WITH SHELF

 $L 62 \times D 55 \times H 82 \text{ cm}$ (unit width 60 cm) **Ref. 512000**



2 DRAWER UNIT

L 62 x D 55 x H 82 cm (unit width 60 cm) **Ref. 512000-1**

BASIN UNIT & BASE COUNTERTOP OPTIONS (LINEAR METRE)



SOLID OAK D 55 x H 3 cm **Ref. 54061**



BLUESTONE D 55 x H 3 cm **Ref. 54063**



EXOTIC BLACK D 55 x H 3 cm Ref. 54065



ANSTRUDE D 55 x H 3 cm **Ref. 54068**



WHITE CARRARA D 55 x H 3 cm Ref. 54069

BRICK



2 SIZES OF BASIN UNITS WITH DRAWERS WALL HANGING OR BASE MOUNTED (3 SIZES OF BASE)

OPTION OF 9 FINISHES AND STONE COUNTERTOPS

2 SIZES OF OPEN STORAGE



Natural limewashed finish + intense black base

BRICK



Natural limewashed finish + intense black base



BRICK





OPEN STORAGE

L 30 x P 30 x H 30 cm Ref. 52512



OPEN STORAGE (LANDSCAPE OR PORTRAIT)

L 40 x P 30 x H 30 cm Ref. 52513



BASIN UNIT WITH 2 DRAWERS

L 60 x D 50 x H 40 cm Ref. 52500



BASIN UNIT WITH 2 DRAWERS

L 84 x D 50 x H 40 cm Ref. 52505



L 106 x D 48 x H 40 cm

Ref. 52560

(suggested base top size L 110 x D 52 cm)

L 146 x D 48 x H 40 cm

Ref. 52561

(suggested base top size L 150 x D 52 cm)

L 196 x D 48 x H 40 cm

Ref. 52562

(suggested base top size L 200 x D 52 cm)



BASIN UNIT & BASE COUNTERTOP OPTIONS (LINEAR METRE)



SOLID OAK D 50 x H 3 cm

D 52 (base) Ref. 54061-2



BLUESTONE

D 50 x H 3 cm D 52 (base)

Ref. 54063-2



EXOTIC BLACK

D 50 x H 3 cm

D 52 (base)

Ref. 54065-2



ANSTRUDE

Ref. 54068-2





WHITE CARRARA

D 50 x H 3 cm

D 52 (base) Ref. 54069-2

Option of 9 finishes Accessories & Storage p62 - 73





5 COUNTERTOP SIZES
CHOICE OF 9 OILED FINISHES
4 SIZES OF DRAWER STORAGE
REMOVABLE STORAGE INCLUDED











BASIN UNIT IN SOLID OAK

L 90 x D 50 x H 12 cm

Ref. 59000

L 120 x D 50 x H 12 cm

Ref. 59005

L 140 x P 50 x H 12 cm

Ref. 59020

L 160 x D 50 x H 12 cm

Ref. 59010

L 180 x D 50 x H 12 cm

Ref. 59015

STORAGE UNIT WITH 1 DRAWER REMOVABLE STORAGE INCLUDED

L 75 x D 30 x H 25 cm

Ref. 59510

L 80 x D 45 x H 27 cm

Ref. 5.59.512

L 90 x D 50 x H 27 cm

Ref. 59500

STORAGE UNIT WITH 2 DRAWERS REMOVABLE STORAGE INCLUDED

L 120 x D 50 x H 27 cm **Ref. 59515**



Option of 9 finishes Accessories & Storage p62 – 73





2 SIZES OF BASIN UNIT WITH DRAWER
OPTION OF CERAMIC BASIN AND OAK
OR STONE COUNTERTOP
4 SIZES OF DRAWER STORAGE
CHOICE OF 9 OILED FINISHES



ÉLÉMENT DE RANGEMENT 1 TIROIR RANGEMENTS AMOVIBLES INCLUS

L 75 x P 30 x H 25 cm

Ref. 59510 > 538€ H.T - Eco Part: 0,96€ H.T

L $80 \times P 45 \times H 27 cm$

Ref. 5.59.512 > 890€ H.T - Eco Part: 1,46€ H.T

L 90 x P 45 x H 27 cm

Ref. 59500 > 963€ H.T - Eco Part: 1,46€ H.T



1 DRAWER UNIT WITH CERAMIC BASIN 80 CM

L80 x D46 x H35 cm

Ref. 5.59.200

WITH CERAMIC BASIN 100 CM

L100 x D46 x H35 cm

Ref. 5.59.205



1 DRAWER UNIT WITHOUT CERAMIC BASIN 80 CM OAK OR STONE COUNTERTOP REQUIRED

 $L80 \times D46 \times H35 cm$

Ref. 5.59.200-1

WITHOUT CERAMIC BASIN 100 CM

L100 x D46 x H35 cm

Ref. 5.59.205-1



STORAGE UNIT WITH 1 DRAWER REMOVABLE STORAGE INCLUDED

 $L\,75\,x\,D\,30\,x\,H\,25\,cm$

Ref. 59510

L 80 x D 45 x H 27 cm

Ref. 5.59.512

L 90 x D 50 x H 27 cm

Ref. 59500

STORAGE UNIT WITH 2 DRAWERS REMOVABLE STORAGE INCLUDED

L 120 x D 50 x H 27 cm $\,$

Ref. 59515

COUNTERTOP OPTIONS FOR BASIN UNITS (LINEAR METRE)



SOLID OAK D 46 x H 3 cm **Ref. 54062**



BLUESTONE D 46 x H 3 cm **Ref. 54063-1**



EXOTIC BLACK D 46 x H 3 cm **Ref. 54065-1**



ANSTRUDE D 46 x H 3 cm **Ref. 54068-1**



WHITE CARRARA
D 46 x H 3 cm
Ref. 54069-1



2 SIZES

OPTION OF CERAMIC BASIN OR COUNTERTOP IN WOOD OR STONE

BLACK OR WHITE METAL FRAMED SHELF CHOICE OF 9 OILED FINISHES









1 DRAWER UNIT WITH CERAMIC BASIN 80 CM

 $L80 \times D46 \times H35 cm$ Ref. 5.59.200

WITHOUT CERAMIC BASIN 80 CM OAK OR STONE COUNTERTOP REQUIRED

L80 x D45 x H35 cm Ref. 5.59.200-1



1 DRAWER UNIT WITH CERAMIC BASIN 100 CM

 $L100 \times D46 \times H35 cm$ Ref. 5.59.205

WITHOUT CERAMIC BASIN 100 CM OAK OR STONE COUNTERTOP REQUIRED

> $L100 \times D45 \times H35 cm$ Ref. 5.59.205-1

METAL STRUCTURE WITH SHELF 80CM

MATT WHITE L80 x D45 x H35 cm Ref. 5.59.100-WM

MATT BLACK $L80 \times D45 \times H35 cm$

METAL STRUCTURE WITH SHELF 100 CM

MATT WHITE L100 x D45 x H35 cm Ref. 5.59.105-WM

MATT BLACK $L100 \times D45 \times H35 cm$ Ref. 5.59.105-BM

Ref. 5.59.100-BM



SOLID OAK D 46 x H 3 cm Ref. 54062



BLUESTONE D 46 x H 3 cm Ref. 54063-1



EXOTIC BLACK D 46 x H 3 cm Ref. 54065-1



ANSTRUDE D 46 x H 3 cm Ref. 54068-1



WHITE CARRARA D 46 x H 3 cm Ref. 54069-1



1 SIZE OF BASIN UNIT WITH DRAWERS
CHOICE OF 9 OILED FINISHES
SOLID SURFACE BASIN AVAILABLE WITH OR WITHOUT TAPHOLE



Natural limewashed finish



WALL HANGING BASIN UNIT WITH 2 DRAWERS AND SOLID SURFACE BASIN

L 101 x D 54 x H 59 cm **Ref. 52605**

Option of 9 finishes Accessories & Storage p62 – 73





2 SIZES OF BASIN UNITS WITH DRAWERS - 1 FINISH BLEACHED SAND OPTION OF WOOD OR STONE COUNTERTOPS



2 DRAWER UNIT 1 FINISH BLEACHED SAND

L 100 x D 52 x H 55 cm **Ref. 52400**



2 DRAWER UNIT 1 FINISH BLEACHED SAND

L 120 x D 52 x H 55 cm **Ref. 52405** Option of 1 or 2 basins

COUNTERTOP OPTIONS FOR BASIN UNITS (LINEAR METRE)



SOLID OAK **Ref. 52450** L 101 x D 52 x H 3 cm

Ref. 52455 L 121 x D 52 x H 3 cm



BLUESTONE D 52 x H 3 cm **Ref. 54063**



EXOTIC BLACK D 52 x H 3 cm Ref. 54065



ANSTRUDE D 52 x H 3 cm **Ref. 54068**




WHITE CARRARA
D 52 x H 3 cm
Ref. 54069

1 Finish bleached sand



2 SIZES OF BASIN UNITS WITH DRAWER OPTION OF 9 OILED FINISHES BASIN UNIT WITH BLACK METAL FRAME







BASIN UNIT WITH 1 DRAWER & SHELF

 $L109 \times D46 \times H81 cm$ (unit dimensions $L101 \times D42 \times H81 cm$) Ref. 5.13.005



BASIN UNIT WITH 1 DRAWER & SHELF

 $L129 \times D46 \times H81 \, cm$ (unit dimensions $L121 \times D42 \times H81 \, cm$) Ref. 5.13.010





3 SIZES OF BASIN UNITS WITH DRAWERS
OPTION OF 9 OILED FINISHES
OPTION OF 2 DRAWERS WITH SHELF OR 3 DRAWERS
OPTION OF CERAMIC BASIN OR COUNTERTOP
IN WOOD OR STONE
OPTION OF WHITE LACQUER DRAWER FRONTS



2 DRAWER UNIT WITH SINGLE CERAMIC BASIN

L 80 x D 46,5 x H 88,5 cm

Ref. 52200

L $100 \times D 46,5 \times H 88,5 \text{ cm}$

Ref. 52201



3 DRAWER UNIT WITH SINGLE CERAMIC BASIN

L 80 x D 46,5 x H 88,5 cm

Ref. 52205

L 100 x D 46,5 x H 88,5 cm

Ref. 52206



2 DRAWER UNIT WITH DOUBLE CERAMIC BASIN

L 120 x D 46,5 x H 88,5 cm

Ref. 52202



3 DRAWER UNIT WITH DOUBLE CERAMIC BASIN

L 120 x D 46,5 x H 88,5 cm

Ref. 52207







2 DRAWER UNIT WITH SINGLE CERAMIC BASIN, WHITE LACQUER DRAWER FRONTS

L 80 x D 46,5 x H 88,5 cm **Ref. 52200-2**

L 100 x D 46,5 x H 88,5 cm **Ref. 52201-2**



3 DRAWER UNIT WITH SINGLE CERAMIC BASIN, WHITE LACQUER DRAWER FRONTS

L~80~x~D~46,5~x~H~88,5~cm

Ref. 52205-2

L 100 x D 46,5 x H 88,5 cm

Ref. 52206-2



2 DRAWER UNIT WITH DOUBLE CERAMIC BASIN, WHITE LACQUER DRAWER FRONTS

L 120 x D 46,5 x H 88,5 cm

Ref. 52202-2



3 DRAWER UNIT WITH DOUBLE CERAMIC BASIN, WHITE LACQUER DRAWER FRONTS

L 120 x D 46,5 x H 88,5 cm

Ref. 52207-2





2 DRAWER UNIT WITHOUT CERAMIC BASIN OAK OR STONE COUNTERTOP REQUIRED

L 80 x D 45 x H 83 cm

Ref. 52200-1

L $100 \times D 45 \times H 83 \text{ cm}$

Ref. 52201-1

2 DRAWER UNIT WITHOUT CERAMIC BASIN

L 120 x D 45 x H 83 cm $\,$

Ref. 52202-1



3 DRAWER UNIT WITHOUT CERAMIC BASIN OAK OR STONE COUNTERTOP REQUIRED

L 80 x D 45 x H 83 cm

Ref. 52205-1

L 100 x D 45 x H 83 cm

Ref. 52206-1

3 DRAWER UNIT WITHOUT CERAMIC BASIN

L 120 x D 45 x H 83 cm **Ref. 52207-1**



Natural oil finish



BASIN UNIT OAK WITH 2 DRAWERS WHITE LACQUER DRAWER FRONTS, OAK OR STONE **COUNTERTOP REQUIRED**

L 80 x D 45 x H 83 cm Ref. 52200-3

L 100 \times D 45 \times H 83 cm Ref. 52201-3

BASIN UNIT OAK WITH 2 DRAWERS WHITE LACQUER DRAWER FRONTS, OAK OR STONE COUNTERTOP REQUIRED

> L 120 x D 45 x H 83 cm Ref. 52202-3



BASIN UNIT OAK WITH 3 DRAWERS WHITE LACQUER DRAWER FRONTS, OAK OR STONE **COUNTERTOP REQUIRED**

L 80 x D 45 x H 83 cm

Ref. 52205-3

L 100 x D 45 x H 83 cm

Ref. 52206-3

BASIN UNIT OAK WITH 3 DRAWERS WHITE LACQUER DRAWER FRONTS, OAK OR STONE COUNTERTOP REQUIRED

> L 120 x D 45 x H 83 cm Ref. 52207-3

COUNTERTOP OPTIONS FOR BASIN UNITS (LINEAR METRE)



SOLID OAK D 46 x H 3 cm Ref. 54062



BLUESTONE D 46 x H 3 cm Ref. 54063-1



EXOTIC BLACK D 46 x H 3 cm Ref. 54065-1



ANSTRUDE D 46 x H 3 cm Ref. 54068-1



WHITE CARRARA D 46 x H 3 cm Ref. 54069-1



3 SIZES OF BASIN UNITS WITH DRAWERS

OPTION OF CERAMIC BASIN OR COUNTERTOP IN WOOD OR STONE

CHOICE OF 9 OILED FINISHES

OPTION OF WHITE LACQUER DRAWER FRONTS



STREAM-

LINE



2 DRAWER UNIT WITH CERAMIC BASIN WITH 1 TAPHOLE

L 80 x D 46 x H 50 cm

Ref. 11000

L 100 x D 46 x H 50 cm

Ref. 11005

WITHOUT BASIN OAK OR STONE COUNTERTOP REQUIRED

L 80 x D 46 x H 50 cm

Ref. 11001

L 100 \times D 46 \times H 50 cm

Ref. 11006



2 DRAWER UNIT WITH CERAMIC BASIN WITH 1 TAPHOLE AND WHITE LACQUER DRAWER FRONTS

L 80 x D 46 x H 50 cm

Ref. 11000-1

L 100 x D 46 x H 50 cm

Ref. 11005-1

WITHOUT BASIN OAK OR STONE COUNTERTOP REQUIRED

L 80 x D 46 x H 50 cm

Ref. 11001-1

L 100 x D 46 x H 50 cm

Ref. 11006-1



4 DRAWER UNIT WITH DOUBLE CERAMIC BASIN WITH 2 TAPHOLES

L 120 x D 46 x H 50 cm

Ref. 11010

WITHOUT BASIN OAK OR STONE COUNTERTOP REQUIRED

L 120 x D 46 x H 50 cm

Ref. 11011



4 DRAWER UNIT WITH DOUBLE CERAMIC BASIN WITH 2 TAPHOLES AND WHITE LACQUER DRAWER FRONTS L 120 x D 46 x H 50 cm

Ref. 11010-1

WITHOUT BASIN OAK OR STONE COUNTERTOP REQUIRED

L 120 x D 46 x H 50 cm

Ref. 11011-1

COUNTERTOP OPTIONS FOR BASIN UNITS (LINEAR METRE) (Coloris Cf. p.33).



Option of 9 finishes Accessories & Storage p62 – 73



3 SIZES OF BASIN UNITS WITH DRAWERS
OPTION OF CERAMIC BASIN OR COUNTERTOP IN WOOD OR STONE
CHOICE OF 9 OILED FINISHES
OPTION OF WHITE OR BLACK METAL BASE
OPTION OF WHITE LACQUER DRAWER FRONTS





STREAM-

LINE 2

2 DRAWER UNIT WITH **CERAMIC BASIN WITH 1 TAPHOLE**

L 80 x D 46 x H 50 cm

Ref. 11000-1

L 100 \times D 46 \times H 50 cm

Ref. 11005-1

WITHOUT BASIN OAK OR STONE COUNTERTOP REQUIRED

AND WHITE LACQUER DRAWER FRONTS

 $L80 \times D46 \times H50 cm$

Ref. 11001-1

L 100 \times D 46 \times H 50 cm

Ref. 11006-1



2 DRAWER UNIT WITH **CERAMIC BASIN WITH 1 TAPHOLE**

L 80 x D 46 x H 50 cm

Ref. 11000

L 100 x D 46 x H 50 cm

Ref. 11005

WITHOUT BASIN OAK OR STONE COUNTERTOP REQUIRED

L $80 \times D 46 \times H 50 \text{ cm}$

Ref. 11001

L 100 x D 46 x H 50 cm

Ref. 11006



4 DRAWER UNIT WITH DOUBLE CERAMIC BASIN WITH 2 TAPHOLES

L 120 \times D 46 \times H 50 cm

Ref. 11010

WITHOUT BASIN OAK OR STONE COUNTERTOP REQUIRED

L 120 x D 46 x H 50 cm

Ref. 11011



4 DRAWER UNIT WITH DOUBLE CERAMIC BASIN WITH 2 TAPHOLES AND WHITE LACQUER DRAWER FRONTS L 120 x D 46 x H 50 cm

Ref. 11010-1

WITHOUT BASIN OAK OR STONE COUNTERTOP REQUIRED

L 120 \times D 46 \times H 50 cm

Ref. 11011-1



METAL BASE

WHITE Base 80 cm Ref. 5.11.100-WM

Base 100 cm

Ref. 5.11.105-WM

BLACK Base 80 cm Ref. 5.11.100-BM

Base 100 cm Ref. 5.11.105-BM **METAL BASE**

WHITE Base 120 cm

Ref. 5.11.110-WM

BLACK

Base 120 cm

Ref. 5.11.110-BM

Option of 9 finishes Accessories & Storage p62 - 73



Natural oil finish



4 SIZES OF BASIN UNITS WITH DRAWERS WALL HANGING OR FLOOR STANDING BASIN UNIT WITH BLACK METAL FRAME CHOICE OF 9 OILED FINISHES



2 DRAWER WALL HANGING BASIN UNIT

L 94 x D 52 x H 55 cm (unit size L 80 x D 52 x H 55 cm)

Ref. 10000-1

L 114 x D 52 x H 55 cm (unit size L 100 x D 52 x H 55 cm)

Ref. 10005-1

L 134 x D 52 x H 55 cm (unit size L 120 x D 52 x H 55 cm) 1 or 2 basins

(unit size L 120 x **Ref. 10010-1**



4 DRAWER WALL HANGING BASIN UNIT

L 154 x D 52 x H 55 cm (unit size L 140 x D 52 x H 55 cm) **Ref. 10015-1**



2 DRAWER FLOOR STANDING BASIN UNIT

L 94 x D 52 x H 81 cm (unit size L 80 x D 52 x H 55 cm)

Ref. 10001-1

L 114 x D 52 x H 81 cm (unit size L 100 x D 52 x H 55 cm)

Ref. 10006-1

L 134 \times D 52 \times H 81 cm (unit size L 120 \times D 52 \times H 55 cm) 1 or 2 basins **Ref. 10011-1**



4 DRAWER FLOOR STANDING BASIN UNIT

 $L \ 154 \times D \ 52 \times H \ 81 \ cm \\ (unit size \ L \ 140 \times D \ 52 \times H \ 55 \ cm) \\ \hline \textbf{Ref. 10021-1}$



Natural limewashed finish



OAK

BELT

4 SIZES OF BASIN UNITS WITH DRAWERS

WALL HANGING OR FLOOR STANDING BASIN UNIT WITH WHITE METAL FRAME CHOICE OF 9 OILED FINISHES



2 DRAWER WALL HANGING BASIN UNIT MATT WHITE

L 94 x D 52 x H 55 cm (unit size L 80 x D 52 x H 55 cm)

Ref. 10000-2

L 114 x D 52 x H 55 cm (unit size L 100 x D 52 x H 55 cm)

Ref. 10005-2

L 134 x D 52 x H 55 cm (unit size L 120 x D 52 x H 55 cm) 1 or 2 basins

Ref. 10010-2



4 DRAWER WALL HANGING BASIN UNIT MATT WHITE

L 154 x D 52 x H 55 cm (unit size L 140 x D 52 x H 55 cm) **Ref. 10015-2**



2 DRAWER FLOOR STANDING BASIN UNIT MATT WHITE

L 94 x D 52 x H 81 cm (unit size L 80 x D 52 x H 55 cm) **Ref. 10001-2**

L 114 x D 52 x H 81 cm (unit size L 100 x D 52 x H 55 cm)

Ref. 10006-2

L $134 \times D$ 52 \times H 81 cm (unit size L $120 \times D$ 52 \times H 55 cm) 1 or 2 basins **Ref 10011-2**



4 DRAWER FLOOR STANDING BASIN UNIT MATT WHITE

 $L 154 \times D 52 \times H 81 \text{ cm}$ (unit size $L 140 \times D 52 \times H 55 \text{ cm}$)

Ref. 10016-2



Option of 9 finishes Accessories & Storage p62 – 73

BASIC EAU Z

BASIC

3 SIZES OF BASIN UNITS WITH DRAWERS

BASIN INCLUDED (2 COLOURS)

CHOICE OF 9 OILED FINISHES

REMOVABLE STORAGE INCLUDED



1 DRAWER UNIT WITH WHITE CERAMIC BASIN INCLUDED AVAILABLE WITH OR WITHOUT TAPHOLE

L 56 x D 42 x H 47,5 cm - **Ref. 55000**



1 DRAWER UNIT WITH MATT BLACK CERAMIC BASIN INCLUDED AVAILABLE WITH OR WITHOUT TAPHOLE

L 56 x D 42 x H 47,5 cm - **Ref. 55000NM**



1 DRAWER UNIT WITH WHITE CERAMIC BASIN INCLUDED AVAILABLE WITH OR WITHOUT TAPHOLE

L $80 \times D 42 \times H 47,5 \text{ cm} - \text{Ref.} 55005$



1 DRAWER UNIT WITH MATT BLACK CERAMIC BASIN INCLUDED AVAILABLE WITH OR WITHOUT TAPHOLE

L 80 x D 42 x H 47,5 cm - Ref. 55005NM




1 DRAWER UNIT WITH WHITE CERAMIC BASIN INCLUDED (OPTION OF 1 CENTRAL TAPHOLE OR 2 EACH SIDE)

L 110 x D 42 x H 47,5 cm - **Ref. 55010**



1 DRAWER UNIT WITH MATT BLACK CERAMIC BASIN INCLUDED (OPTION OF 1 CENTRAL TAPHOLE OR 2 EACH SIDE)

L 110 x D 42 x H 47,5 cm - **Ref. 55010NM**



Limewashed finish



















CHARCOAL

3 SIZES OF BASIN UNITS WITH DOORS - CHOICE OF 9 OILED FINISHES

TO BE COMPLETED WITH: 2 DOORS (CHOICE OF 7 DESIGNS)

COUNTERTOP IN OAK OR STONE

OPTIONAL BASE IN OAK OR WHITE METAL

BASIN UNITS & COLUMN


WALL HANGING OR WITH BASE



To be ordered with 2 doors Optional base available L $80 \times D$ $55 \times H$ 56 cm Ref. 54000



To be ordered with 2 doors Optional base available L 101 x D 55 x H 56 cm **Ref. 54005**



To be ordered with 2 doors - Optional base available L 120 \times D 55 \times H 56 cm $\,$ Ref. 54010 $\,$

To be ordered with 1 door Optional base available L 44 x D 40 x H 160 cm **Ref. 54050**



COUNTERTOP OPTIONS FOR BASIN UNITS (LINEAR METRE)




SOLID OAK D 55 x H 3 cm **Ref. 54061**



BLUESTONE D 55 x H 3 cm Ref. 54063



EXOTIC BLACK D 55 x H 3 cm Ref. 54065



ANSTRUDE D 55 x H 3 cm **Ref. 54068**



WHITE CARRARA D 55 x H 3 cm **Ref. 54069**



Option of 9 finishes Accessories & Storage p62 – 73

JAK

FREE

DOORS



Ref. CBTR-1 > Ref. 54000 Ref. CBTR-3 > Ref. 54010 Ref. CBTR-2 > Ref. 54005 Ref. CBTR-4 > Ref. 54050



Ref. COBT-1 > Ref. 54000 Ref. COBT-3 > Ref. 54010 Ref. COBT-2 > Ref. 54005 Ref. COBT-4 > Ref. 54050



Ref. CBTS-1 > Ref. 54000 Ref. CBTS-3 > Ref. 54010 Ref. CBTS-2 > Ref. 54005 Ref. CBTS-4 > Ref. 54050



Ref. CBTO-1 > Ref. 54000 Ref. CBTO-3 > Ref. 54010 Ref. CBTO-2 > Ref. 54005 Ref. CBTO-4 > Ref. 54050



Ref. CBTB-1 > Ref. 54000 Ref. CBTB-3 > Ref. 54010 Ref. CBTB-2 > Ref. 54005 Ref. CBTB-4 > Ref. 54050

BASE HEIGHT 20 CM SECTION 5 CM



Ref. 54000-1 > Ref. 54000 Ref. 54010-1 > Ref. 54010
Ref. 54005-1 > Ref. 54050 Ref. 54050-1 > Ref. 54050



Ref. CBTC-1 > Ref. 54000 Ref. CBTC-3 > Ref. 54010 Ref. CBTC-2 > Ref. 54005 Ref. CBTC-4 > Ref. 54050



Ref. CCBT-1 > Ref. 54000 Ref. CCBT-3 > Ref. 54010 Ref. CCBT-2 > Ref. 54005 Ref. CCBT-4 > Ref. 54050



Ref. 54000-2 > Ref. 54000 Ref. 54010-2 > Ref. 54010
Ref. 54005-2 > Ref. 54005 Ref. 54050-2 > Ref. 54050

Option of 9 finishes Accessories & Storage p62 – 73



4 SIZES OF BASIN UNITS (WITH OR WITHOUT DOORS)
CHOICE OF 9 OILED FINISHES
TO BE COMPLETED WITH COUNTERTOP IN OAK OR STONE
OPTIONAL SEAGRASS OR RATTAN BASKETS



Natural oil finish





1 BASIN UNITS



UNIT WITH DOOR L 65 x D 55 x H 75 cm **Ref. 52000**



UNIT WITHOUT DOOR L 65 x D 55 x H 75 cm **Ref. 52001**



UNIT WITH DOOR L 101 x D 55 x H 75 cm **Ref. 52005**



UNIT WITHOUT DOOR L 101 x D 55 x H 75 cm **Ref. 52006**

COUNTERTOP OPTIONS FOR BASIN UNITS (LINEAR METRE)




SOLID OAK D 55 x H 3 cm **Ref. 54061**



BLUESTONE D 55 x H 3 cm Ref. 54063



EXOTIC BLACK D 55 x H 3 cm **Ref. 54065**



ANSTRUDE D 55 x H 3 cm **Ref. 54068**



WHITE CARRARA D 55 x H 3 cm **Ref. 54069**



2 BASIN UNITS

ORIGIN



UNIT WITH 2 DOORS L 133 x D 55 x H 75 cm Ref. 52010



UNIT WITHOUT DOOR

L 133 x D 55 x H 75 cm

Ref. 52011



UNIT WITH 2 DOORS L 165 x D 55 x H 75 cm Ref. 52012



UNIT WITHOUT DOOR

L 165 x D 55 x H 75 cm

Ref. 52013



Option of 9 finishes Accessories & Storage p62 – 73



Natural limewashed finish

4 SIZES OF BASIN UNITS
CHOICE OF 5 DOOR DESIGNS
TO BE COMPLETED WITH AN OAK OR STONE COUNTERTOP
OPTIONAL SEAGRASS OR RATTAN BASKETS



JAK

VARIA-TION

1 BASIN UNITS

TO BE COMPLETED WITH 1 DOOR



UNIT WITH 1 DOOR L 65 x D 55 x H 75 cm **Ref. 52000-1**



UNIT WITH 1 DOOR L 101 x D 55 x H 75 cm **Ref. 52005-1**

2 BASIN UNITS

TO BE COMPLETED WITH 2 DOORS



UNIT WITH 2 DOORS L 133 x D 55 x H 75 cm **Ref. 52010-1**



UNIT WITH 2 DOORS L 165 x D 55 x H 75 cm **Ref. 52012-1**

DOORS



Ref. 52000 BTS > 52000-1 Ref. 52005 BTS > 52005-1 Ref. 52010 BTS > 52010-1 Ref. 52012 BTS > 52012-1 Ref. 54050 BTS > 54050



Ref. 52000 BTR > 52000-1 Ref. 52005 BTR > 52005-1 Ref. 52010 BTR > 52010-1 Ref. 52012 BTR > 52012-1 Ref. 54050 BTR > 54050



Ref. 52000 BTO > 52000-1 Ref. 52005 BTO > 52005-1 Ref. 52010 BTO > 52010-1 Ref. 52012 BTO > 52012-1 Ref. 54050 BTO > 54050



Ref. 52000 BT > 52000-1 Ref. 52005 BT > 52005-1 Ref. 52010 BT > 52010-1 Ref. 52012 BT > 52012-1 Ref. 54050 BT > 54050



Ref. 52000 BTB > 52000-1 Ref. 52005 BTB > 52005-1 Ref. 52010 BTB > 52010-1 Ref. 52012 BTB > 52012-1 Ref. 54050 BTB > 54050

COUNTERTOP OPTIONS FOR BASIN UNITS (LINEAR METRE) (Coloris Cf. p 50).



Natural oil finish

COUNTERTOP CUSTOM MADE IN SOLID OAK
OPTION OF STAINLESS STEEL WALL BRACKETS
AVAILABLE ALSO IN BLACK OR WHITE LACQUER FINISH

NATURE

COUNTERTOP MADE TO MEASURE

COUNTERTOP IN SOLID OAK PER LINEAR METRE (MAXIMUM 2M) D 52,5 \times H 4 cm Ref. 7015C



WALL BRACKETS

UP TO A WIDTH OF 1.20 METRES



STAINLESS STEEL WALL BRACKET/PAIR

D 52 x H 20 cm **Ref. 7011**



STAINLESS STEEL WALL BRACKET IN BLACK/PAIR

D 52 x H 20 cm **Ref. 7016**



STAINLESS STEEL WALL BRACKET IN WHITE/PAIR

D 52 x H 20 cm **Ref. 7013**

ABOVE A WIDTH OF 1.20 METRES



STAINLESS STEEL WALL BRACKET/PAIR

D 52 x H 27 cm **Ref. 7012**



STAINLESS STEEL WALL BRACKET IN BLACK/PAIR

D 52 x H 27 cm **Ref. 7017**



STAINLESS STEEL WALL BRACKET IN WHITE/PAIR

D 52 x H 27 cm **Ref. 7014**



SHELVING



L 90 x D 18 x H 0,5 cm - **Ref. 53110** L 120 x D 18 x H 0,5 cm - **Ref. 53111**



L 65 x D 15 x H 25 cm **Ref. 53104**



LINEAR METRE

Max L 200 x D 15 x H 7 cm

Ref. 53100NR

BENCHES



L 60 x D 30 x H 45 cm Ref. 52025



L 100 x D 30 x H 45 cm Ref. 52026

STO-**RAGE**

COLUMNS



1 DOOR L 40 x D 34 x H 100 cm Ref. 11050 * Left or right hand hinges to be specified.

STREAMLINE



STREAMLINE WITH 1 WHITE **LACQUER DOOR**

Ref. 11050-1 * Left or right hand hinges to be specified.



1 DOOR **COLUMN** L 42.4 x D 40.8 x H 187.8 cm Ref. 52020



UNIT L 45 x D 45 x H 200 cm Ref. 50600



HANGING **COLUMN** L 40 x D 36 x H 180 cm Ref. 56020

WALL

* Left or right hand hinges to be specified.



WALL HANGING **COLUMN** WHITE **LACQUER DOORS** L 40 x D 36 x H 180 cm Ref. 56020-1

* Left or right hand hinges to be specified.



BASE for ref. 56020 L 40 x D 36 x H 25 cm Ref. 56021



STORAGE UNITS





WALL STORAGE L 30 x D 15 x H 30 cm **Ref. 55106**



STORAGE UNIT WITH DRAWER L 75 x D 30 x H 25 cm

Ref. 59510

L 80 x D 45 x H 27 cm $\,$

Ref. 5.59.512

L 90 x D 50 x H 27 cm

Ref. 59500

L 120 x D 50 x H 27 cm

Ref. 59515



L 61 x D 39,2 x H 86 cm **Ref. 52021**



L 61 x D 39,2 x H 86 cm **Ref. 52022**



L 111 x D 39,2 x H 86 cm **Ref. 52021-2**



L 111 x D 39,2 x H 86 cm **Ref. 52022-2**

COUNTERTOP OPTIONS FOR STORAGE UNITS (LINEAR METRE)



SOLID OAK D 39,2 x H 3 cm



BLUESTONE D 39,2 x H 3 cm



EXOTIC BLACK D 39,2 x H 3 cm



ANSTRUDE D 39,2 x H 3 cm



WHITE CARRARA D 39,2 x H 3 cm

FOR REF. 52021, 52022, 52021-2, 52022-2

Ref. 54071P Ref

Ref. 54073

Ref. 54075

Ref. 54079

Ref. 54078

WASHROOM BASIN UNITS





L $40 \times D 20 \times H 10 \text{ cm}$ WALL MOUNTED BASIN UNIT

(OPTIONAL BASIN & TAP)

Ref. 56014

WITH WHITE BASIN

Ref. 0004 drilled hole included

Ref. 56014-1

WITH BLACK BASIN

Ref. 0004nm drilled hole included

Ref. 56014-2







L 40 x D 34 x H 75 cm UNIT WITH DOOR

WOOD COUNTERTOP WITHOUT BASIN Ref. 52016

STONE COUNTERTOP WITHOUT BASIN Ref. 52016P

WOOD COUNTERTOP + WHITE BASIN ref. 0015 drilled hole included

Ref. 52016-1

WOOD COUNTERTOP + BLACK BASIN ref. 0015NM drilled hole included

Ref. 52016-2

STONE COUNTERTOP + WHITE BASIN ref. 0015 drilled hole included

Ref. 52016P-1

STONE COUNTERTOP + BLACK BASIN ref. 0015NM drilled hole included Ref. 52016P-2



L 40 x D 40 x H 13 cm WALL MOUNTED CORNER BASIN UNIT WITHOUT BASIN

Ref. 52018

WITH WHITE BASIN ref. 0015 drilled hole included

Ref. 52018-1

WITH BLACK BASIN ref. 0015nm drilled hole included

Ref. 52018-2





L 32,5 x D 27 x H 50 cm WALL MOUNTED BASIN UNIT 1 DOOR (option of left or right hand hinges) Ref. 56015

WITH WHITE BASIN ref. 0007 drilled hole included

Ref. 56015-1

WITH BLACK BASIN ref. 0007NM drilled hole included **Ref. 56015-2**





L $32,5 \times D$ $27 \times H$ 50 cm WALL MOUNTED BASIN UNIT

1 DOOR (option of left or right hand hinges)

COMPLETE WITH A BLACK METAL FRAME WITH SHELF AND MATT BLACK BASIN

Ref: 5.06.016-BM

COMPLETE WITH A WHITE METAL FRAME WITH SHELF AND WHITE BASIN

Ref: 5.06.016-WM




BATHROOM CABINETS





BATHROOM CABINET L 65 x D 16 x H 80 cm Ref. 0065

MIRRORS



L 40 x H 70 cm (frame 6 cm) **Ref. 0050**

L 50 x H 70 cm (frame 6 cm) **Ref. 0051**

 $L 65 \times H 90 \text{ cm (frame 7,5 cm)}$ **Ref. 0052**

L 90 x H90 cm (frame 7,5 cm) **Ref. 0053**

 $L 101 \times H90 \text{ cm (frame 8,5 cm)}$ **Ref. 0054**

L 120 x H90 cm (frame 8,5 cm) **Ref. 0055**

L $133 \times H90 \text{ cm}$ (frame 8,5 cm) **Ref. 0056**

 $L 165 \times H 90 \text{ cm (frame 8,5 cm)}$ **Ref. 0057**

L 200 x H 100 cm (frame 10 cm)

Ref. 0058

L 80 x H90 cm (frame 7,5 cm)

Ref. 0059

L 110 x H 90 cm (frame 7,5 cm)

Ref. 0060

JAK

MIRRORS

THIN FRAMED MIRRORS

L 50 x H 65 cm - **Ref. 0121** L 80 x H 65 cm - **Ref. 0122** L 100 x H 65 cm - **Ref. 0123** L 120 x H 65 cm - **Ref. 0124**





L 90 x H 60 cm **Ref. 0113** Frame depth 7 cm



ROUND MIRROR

Ø 50 CM - Ref. 0134

Ø 80 CM - Ref. 0136

Ø 100 CM - Ref. 0138

Ø 120 CM - Ref. 0139



L 80 x H 70 cm **Ref. 0061**

* ALL MIRRORS ARE SUITABLE TO BE POSITIONED LANDSCAPE OR PORTRAIT

Option of 9 finishes Accessories & Storage p62 – 73

MIRROR LIGHTS

SCREW FIXING



BRUSHED ALUMINIUM SATIN FINISH 25W - HALOGEN

L 26 cm **Ref. 0040**



POLISHED CHROME 25W - HALOGEN

Ref. 0042



BRUSHED ALUMINIUM MATT FINISH 8W - 90 LEDS

L 50 cm

Ref. 0043

* transformer included



BRUSHED ALUMINIUM MATT FINISH 9W - 108 LEDS

L 60 cm

Ref. 0044

* transformer included

TOWEL RAILS



WALL TOWEL RAIL - SINGLE L 50 x D 13 x H 3/5 cm Ref. 53031



WALL TOWEL RAIL - DOUBLE L 80 x D 20 x H 3/5 cm Ref. 53033

BASKETS



L 17 x D 35,5 x H 16.5 cm **Ref. 2054** For Ref. 52005 / 52006 / 52010 / 52011 / 52020



L 44 x D 35,5 x H 16.5 cm **Ref. 2055** For Ref. 52012 / 52013 / 52021 / 52022 / 52021-2 / 52022-2



L 17 x D 35,5 x H 16.5 cm **Ref. 2050** For Ref. 52005 / 52006 / 52010 / 52011 / 52020



 $\begin{array}{c} L~44\times D~35,5\times H~16.5~cm\\ \textbf{Ref.~2051} \end{array}$ For Ref. 52012 / 52013 / 52021 / 52022 / 52021-2 / 52022-2

SHOWER BOARDS



L 60 x D 50 x H 3 cm **Ref. 53034**

LE VALET



LE

VALET

ON ONE SIDE A MIRROR WITH INTEGRATED SOLID WOOD SHELF, A PLACE TO LEAVE YOUR VALUABLES OR THE CONTENTS OF YOUR POCKETS.

ON THE REVERSE SIDE ARE ROBE HOOKS FOR HANGING CLOTHES, LAUNDRY OR ACCESSORIES.

MADE ENTIRELY FROM SOLID OAK THE MIRROR AND ROBE HOOKS ARE SUSPENDED BY LEATHER STRAPS COMPLEMENTING VIRTUALLY ANY INTERIOR DESIGN.

SOLID OAK VALET

CONSISTING OF A MIRROR, SHELF AND ROBE HOOKS

Dimensions (open) $84.5 \times 84.5 \times H200$ cm (without feet) H204,5 cm (with feet)

Ref. 53200



MINI-VALET IN OAK CONSISTING

OF 1 MIRROR, 1 SHELF & 2 ROBE HOOKS

2 MODULES - L 50 cm Open: L 100 x 190 cm LADDER STORAGE TO LEFT - **Ref. 53210G** LADDER STORAGE TO RIGHT - **Ref. 53210D**

3 MODULES - L 50 cm Open: L 150 x H 190 cm

Ref. 53205

4 MODULES - L 50 cm Open: L 200 x H 190 cm

Ref. 53206



2 MODULES




3 MODULES



4 MODULES

Option of 9 finishes Accessories & Storage p62 – 73

LA CABINE









MODEL 2



* For la cabine, please use the tap minitek ref. L21





'LA CABINE' TRANSFORMS THE TRADITIONAL
CONCEPT OF A BATHROOM.
THIS SOLID WOOD FURNITURE IS
AN IDEAL SELF CONTAINED SOLUTION EITHER FOR BATHROOMS
OR BEDROOMS WHERE SPACE IS AT A PREMIUM.

LA CABINE



1 SIZE
CHOICE OF 9 OILED FINISHES
OPTION OF 2 DOOR DESIGNS
WALL HANGING
OR FREESTANDING

2 DOOR MODEL 1

Wall option (without mirror on the rear) in solid oak,
Including 2 doors for accessories,
basin unit with 3 drawers
and 1 white ceramic basin (without taps)
L 80 x D 64 x H 210 cm
Ref. 58100

2 DOOR MODEL 1

Freestanding option (with mirror on the rear) in solid oak, Including 2 doors for accessories, basin unit with 3 drawers and 1 white ceramic basin (without taps) L $80 \times D$ $64 \times H$ 210 cm

2 DOOR MODEL 2

Wall option (without mirror on the rear) in solid oak,
Including 2 doors for accessories,
basin unit with 3 drawers and
1 white ceramic basin (without taps)
L 80 x D 64 x H 210 cm
Ref. 58100-1

2 DOOR MODEL 2

Freestanding option (with mirror on the rear) in solid oak,
Including 2 doors for accessories,
basin unit with 3 drawers
and 1 white ceramic basin (without taps)
L 80 x D 64 x H 210 cm
Ref. 58101-1





82AIR



STREAMLINE 1 & 2

84



88
ORIGIN



92 VARIATION



94CUBE



100 URBAN 1 & 2



102 NOMAD



104 NATURE



106 BENCHES & STORAGE



108 WASHROOM BASIN UNITS



110 MIRRORS & ACCESSORIES

TEAK FINISHES AND CARE

As teak is essentially a dense hardwood and naturally contains its own oil Line Art furniture can be supplied without any further treatment in the teck brut or natural finish.

However, if further protection or an alternative look is required 5 finishes are available as an option at an additional cost of +15% as shown below.

These colours are only a guide, please see teak sample finishes

Natural teak as per price list. Optional oiled finishes +15%.



TECK BRUT Natural



TECK CÉRUSÉ BLANC (optional) Limewashed



TECK HUILE NATUREL (optional) Natural Oil



TECK NATUREL CÉRUSÉ BLANC (optional) Natural Limewashed



TECK HUILE DORÉ (optional) Golden Oil



HAVANE (optional) Havana



CARE OF YOUR SOLID WOOD

Your solid wood furniture is a unique piece which requires careful and regular cleaning and maintenance with the appropriate products.

Line Art offers 2 types of wood: Teak and Oak.

We recommend the following:

- Avoid leaving liquids on any flat surfaces and wipe water splashes away after use.
- Avoid the use of corrosive or acid based cleaning products.
- Clean the furniture regularly with the appropriate products (as shown)

TEAK FURNITURE – OILED FINISHES

- For regular cleaning please use a mild soap ref: 0005S.
- To care and preserve the surface of the wood a refreshing oil ref: 0006 can be used once or twice a year.

TEAK FURNITURE – NATURAL FINISH

- For regular maintenance please use mild soapy water cleaning in the direction of the grain.

We are unable to accept responsibility if inappropriate cleaning products have been used.



5 COUNTERTOP SIZES
CHOICE OF NATURAL
AND 5 OILED FINISHES
3 SIZES OF DRAWER STORAGE
REMOVABLE STORAGE INCLUDED













BASIN UNIT

L 90 \times D 50 \times H 12 cm Ref. 9000

L 120 x D 50 x H 12 cm Ref. 9005

L 140 x P 50 x H 12 cm

Ref. 9020

L 160 x D 50 x H 12 cm

Ref. 9010

L 180 x D 50 x H 12 cm

Ref. 9015

STORAGE UNIT WITH 1 DRAWER REMOVABLE STORAGE INCLUDED

L 75 x D 30 x H 25 cm Ref. 9510

L 90 x D 50 x H 27 cm

Ref. 9500

STORAGE UNIT WITH 2 DRAWERS REMOVABLE STORAGE INCLUDED

L 120 x D 50 x H 27 cm Ref. 9515







3 SIZES OF BASIN UNITS
WITH DRAWERS

OPTION OF CERAMIC BASIN OR
COUNTERTOP IN WOOD OR STONE
CHOICE OF NATURAL AND 5 OILED
FINISHES

STREAM-LINE



BASIN UNIT WITH 2 DRAWERS AND CERAMIC BASIN

L 80 x D 45 x H 50 cm **Ref. 1000** L 100 x D 45 x H 50 cm **Ref. 1005**



2 DRAWER UNIT WITHOUT CERAMIC BASIN TEAK OR STONE COUNTERTOP REQUIRED

L 80 x D 45 x H 50 cm **Ref. 1001** L 100 x D 45 x H 50 cm **Ref. 1006**



BASIN UNIT WITH 4 DRAWERS AND DOUBLE CERAMIC BASIN

L 120 x D 45 x H 50 cm **Ref. 1010**



4 DRAWER UNIT WITHOUT CERAMIC BASIN TEAK OR STONE COUNTERTOP REQUIRED

COUNTERTOP OPTIONS FOR BASIN UNITS (LINEAR METRE)



SOLID TEAK
D 46 x H 3 cm
Ref. 4062



BLUESTONE D 46 x H 3 cm **Ref. 4063-1**



EXOTIC BLACK
D 46 x H 3 cm
Ref. 4065-1



ANSTRUDE D 46 x H 3 cm **Ref. 4068-1**



WHITE CARRARA D 46 x H 3 cm **Ref. 4069-1**





3 SIZES OF BASIN UNITS WITH DRAWERS
OPTION OF CERAMIC BASIN OR COUNTERTOP IN WOOD OR STONE
OPTION OF WHITE OR BLACK METAL BASE
CHOICE OF NATURAL AND 5 OILED FINISHES



STREAM-LINE 2



BASIN UNIT WITH 2 DRAWERS AND CERAMIC BASIN

L 80 x D 45 x H 50 cm $\,$

Ref. 1000

L 100 x D 45 x H 50 cm

Ref. 1005



2 DRAWER UNIT WITHOUT CERAMIC BASIN TEAK OR STONE COUNTERTOP REQUIRED

L 80 x D 45 x H 50 cm **Ref. 1001** L 100 x D 45 x H 50 cm **Ref. 1006**



BASIN UNIT WITH 4 DRAWERS AND DOUBLE CERAMIC BASIN

L 120 x D 45 x H 50 cm

Ref. 1010



4 DRAWER UNIT WITHOUT CERAMIC BASIN TEAK OR STONE COUNTERTOP REQUIRED

L 120 x D 45 x H 50 cm

Ref. 1011



METAL BASE

WHITE

Base 80 cm

Ref. 5.11.105-WM

Base 100 cm

Ref. 5.11.110-WM

Base 120 cm

Ref. 5.11.100-WM

METAL BASE

_...

BLACK Base 80 cm

Ref. 5.11.105-BM

Base 100 cm

Ref. 5.11.110-BM

Base 120 cm

Ref. 5.11.100-BM







ORIGIN

4 SIZES (WITH OR WITHOUT DOOR)

TO BE COMPLETED WITH TEAK OR STONE COUNTERTOP

CHOICE OF NATURAL AND 5 OILED FINISHES

OPTIONAL SEAGRASS OR RATTAN BASKETS

1 BASIN UNITS



UNIT WITH DOOR L 65 x D 55 x H 75 cm **Ref. 2000**



UNIT WITHOUT DOOR L 65 x D 55 x H 75 cm **Ref. 2001**



UNIT WITH DOOR L 101 x D 55 x H 75 cm **Ref. 2005**



UNIT WITHOUT DOOR L 101 x D 55 x H 75 cm Ref. 2006

COUNTERTOP OPTIONS FOR BASIN UNITS (LINEAR METRE)



SOLID TEAK D 55 x H 3 cm **Ref. 4061**



BLUESTONE D 55 x H 3 cm Ref. 4063



EXOTIC BLACK D 55 x H 3 cm Ref. 4065



ANSTRUDE D 55 x H 3 cm **Ref. 4068**



WHITE CARRARA D 55 x H 3 cm **Ref. 4069**

2 BASIN UNITS



UNIT WITH 2 DOORS
L 133 x D 55 x H 75 cm
Ref. 2010



UNIT WITHOUT DOOR

L 133 x D 55 x H 75 cm

Ref. 2011



UNIT WITH 2 DOORS L 165 x D 55 x H 75 cm Ref. 2012



UNIT WITHOUT DOOR

L 165 x D 55 x H 75 cm

Ref. 2013

ORIGIN



NATURAL TEAK





4 SIZES OF BASIN UNITS
CHOICE OF 5 DOOR DESIGNS
TO BE COMPLETED WITH TEAK OR
STONE COUNTERTOP
OPTIONAL SEAGRASS OR RATTAN
BASKETS

1 BASIN UNITS



UNIT WITH 1 DOOR L 65 x D 55 x H 75 cm Ref. 2000-1



UNIT WITH 1 DOOR L 101 x D 55 x H 75 cm Ref. 2005-1

2 BASIN UNITS



UNIT WITH 2 DOORS L 133 x D 55 x H 75 cm $\,$ Ref. 2010-1



UNIT WITH 2 DOORS L 165 x D 55 x H 75 cm Ref. 2012-1

DOORS



Ref. 2000 BTS > 2000-1 Ref. 2005 BTS > 2005-1 Ref. 2010 BTS > 2010-1 Ref. 2012 BTS > 2012-1



Ref. 2000 BTR > 2000-1 Ref. 2005 BTR > 2005-1 Ref. 2010 BTR > 2010-1 Ref. 2012 BTR > 2012-1



Ref. 2000 BTO > 2000-1 Ref. 2005 BTO > 2005-1 Ref. 2010 BTO > 2010-1 Ref. 2012 BTO > 2012-1



Ref. 2000 BT > 2000-1 Ref. 2005 BT > 2005-1 Ref. 2010 BT > 2010-1 Ref. 2012 BT > 2012-1



Ref. 2000 BTB > 2000-1 Ref. 2005 BTB > 2005-1 Ref. 2010 BTB > 2010-1 Ref. 2012 BTB > 2012-1

VARIA-TION









CUBE



Natural teak as per price list. Optional oiled finishes +15%.

5 SIZES OF BASIN UNITS

TO BE COMPLETED WITH DOORS OR
DRAWERS (CHOICE OF 7 DESIGNS)

OPTIONAL STONE COUNTERTOP

CHOICE OF NATURAL AND 5 OILED FINISHES

BASIN UNITS



UNIT WITHOUT DOOR
To be ordered with
1 large door or 1 drawer
L 54 x D 52 x H 44 cm
Ref. 5000



UNIT WITHOUT DOOR To be ordered with 2 small doors or 1 drawer L 64 x D 52 x H 44 cm Ref. 5005



UNIT WITHOUT DOOR
To be ordered with 1 large door
or 1 drawer and 1 small door
L 84 x D 52 x H 44 cm
Ref. 5010



UNIT WITHOUT DOOR To be ordered with 2 large doors or 1 drawer L 104 x D 52 x H 44 cm Ref. 5015



UNIT WITHOUT DOOR To be ordered with 2 large doors or 2 drawers L 133,6 x D 52 x H 44 cm Ref. 5020

STORAGE UNITS



UNIT WITHOUT DOOR
To be ordered with
1 small door
L 30 x D 25 x H 30 cm
Ref. 5100



UNIT WITH DRAWER L 50 x D 48 x H 30 cm Ref. 5111: 00BT Ref. 5112: 0BTB Ref. 5114: 0BTS



UNIT WITHOUT DOOR
To be ordered with
1 large door or 1 drawer
L 50 x D 46 x H 30 cm
Ref. 5110



UNIT WITH DRAWER
L 50 x D 48 x H 30 cm
Ref. 5113: 0BTR
Ref. 5116: 0BTT
Ref. 5117: 0BTSL
Ref. 5118: 0BTO

COUNTERTOP OPTIONS FOR BASIN UNITS (LINEAR METRE)



BLUESTONE D 55 x H 3 cm **Ref. 4063**



EXOTIC BLACK D 55 x H 3 cm **Ref. 4065**



ANSTRUDE D 55 x H 3 cm Ref. 4068




WHITE CARRARA D 55 x H 3 cm **Ref. 4069**

DOORS SMALL MODELS

SUITABLE FOR REFERENCES: 5005, 5010, 5100 – L 30 X D 2 X H 30 CM









Ref. OOAT

Ref. OATB





Ref. OATO

Ref. OATS



Ref. OATR



Ref. OATSL



Ref. OATT

EXAMPLE: BASIN UNIT WITH DOORS REF. OOAT & REF. OOBT















DOORS LARGE MODELS:

SUITABLE FOR REFERENCES: 5000, 5010, 5015, 5020, 5110 – L 50 X D 2 X H 30 CM





Ref. OOBT

Ref. OBTB





Ref. OBTO

Ref. OBTS







Ref. OBTR

Ref. OBTSL

Ref. OBTT

EXAMPLE: STORAGE UNIT WITH DOORS REF. OOAT & REF. OOBT





CUBE

EXAMPLE: BASIN UNIT WITH DRAWERS REF. OOBT-1, REF. OOBT-2, REF. OOBT-3





DRAWER FRONTS

SUITABLE FOR REFERENCES: 5000, 5005, 5010, 5015, 5020, 5110



Ref. OOBT-1 > Ref. 5000 / 5010 / 5020 / 5110

Ref. OOBT-2 > Ref. 5005

Ref. OOBT-3 > Ref. 5015



Ref. OBTB-1 > Ref. 5000 / 5010 / 5020 / 5110

Ref. OBTB-2 > Ref. 5005

Ref. OBTB-3 > Ref. 5015



Ref. OBTO-1 > Ref. 5000 / 5010 / 5020 / 5110

Ref. OBTO-2 > Ref. 5005

Ref. OBTO-3 > Ref. 5015



Ref. OBTS-1 > Ref. 5000 / 5010 / 5020 / 5110

Ref. OBTS-2 > Ref. 5005

Ref. OBTS-3 > Ref. 5015



Ref. OBTSL-1 > Ref. 5000 / 5010 / 5020 / 5110

Ref. OBTSL-2 > Ref. 5005

Ref. OBTSL-3 > Ref. 5015



Ref. OBTT-1 > Ref. 5000 / 5010 / 5020 / 5110

Ref. OBTT-2 > Ref. 5005

Ref. OBTT-3 > Ref. 5015



Ref. OBTR-1 >

Ref. 5000 / 5010 / 5020 / 5110

Ref. OBTR-2 > Ref. 5005

Ref. OBTR-3 > Ref. 5015

Natural teak as per price list. Optional oiled finishes +15%.

Accessories & Storage P106 -113



3 SIZES OF BASIN UNITS WITH DRAWERS
OPTIONAL STONE COUNTERTOP
CHOICE OF NATURAL AND 5 OILED FINISHES
OPTIONAL REMOVABLE STORAGE
OPTION OF WHITE OR BLACK METAL BASE



URBAN

BASIN UNITS



UNIT WITH 1 DRAWER

L 50 x D 52 x H 50 cm

Ref. 6000

METAL BASE

WHITE Base 50 cm Ref. 2.60.500 WM

BLACK Base 50 cm Ref. 2.60.500 BM





UNIT WITH 1 DRAWER

L 90 x D 52 x H 50 cm

Ref. 6005

METAL BASE

WHITE

Base 90 cm

Ref. 2.60.505 WM

BLACK

Base 90 cm

Ref. 2.60.505 BM

UNIT WITH 2 DRAWERS

L 120 x D 52 x H 50 cm

Ref. 6010

METAL BASE

WHITE

Base 120 cm

Ref. 2.60.510 WM

BLACK

Base 120 cm

Ref. 2.60.510 BM

COUNTERTOP OPTIONS FOR BASIN UNITS (p 96).



REMOVABLE STORAGE FOR BASIN UNIT OPTIONAL REMOVABLE STORAGE

L 34,5 x D 35,2 x H 15 cm

Ref. 6090



STORAGE UNIT WITH 1 DRAWER

 $L50 \times D52 \times H40 \text{ cm}$

Ref. 6100

METAL BASE

WHITE Base 50 cm Ref. 2.60.500 WM **BLACK**

Base 50 cm Ref. 2.60.500 BM





Natural teak as per price list. Optional oiled finishes +15%. Accessories & Storage P106 -113





CHOICE OF 7 MODULAR UNITS

TO BE COMPLETED WITH TEAK OR STONE COUNTERTOP

CHOICE OF NATURAL AND 5 OILED FINISHES

Natural teak as per price list. Optional oiled finishes +15%. Accessories & Storage p106 – 113 UNITS SUPPLIED WITH A FASCIA AND PLINTH

BASIN UNITS



UNIT WITH DOOR L 45 x D 53,5 x H 87 cm **Ref. 4000**



UNIT WITH DOOR L 60 x D 53,5 x H 87 cm **Ref. 4005**



UNIT WITH 2 DOORS L 90 x D 53,5 x H 87 cm Ref. 4010

DRAWER UNITS



UNIT WITH DRAWER
L 30 x D 53,5 x H 87 cm Ref. 4015



UNIT WITH 3 DRAWERS L 40 x D 53,5 x H 87 cm **Ref. 4020**



TOWEL RAIL UNIT

TOWEL RAIL UNIT L 20 x D 53,5 x H 87 cm Ref. 4025





LAUNDRY UNIT

LAUNDRY UNIT L 45 x D 53,5 x H 87 cm Ref. 4030

NOMAD

COUNTERTOP OPTIONS FOR BASIN UNITS (LINEAR METRE) (Coloris Cf. p 88).



MIRRORS IN RECYCLED TEAK



L 40 x H 70 x D 3 cm **Ref. 0070**



L 60 x H 70 x D 3 cm **Ref. 0071**



L 90 x H 90 x D 3 cm **Ref. 0072**



L 120 x H 90 x D 3 cm **Ref. 0073**

NATURE

COUNTERTOP CUSTOM MADE IN PLANTATION TEAK (MAXIMUM 2M)

AVAILABLE IN RECYCLED TEAK IN 3 SIZES

STAINLESS STEEL WALL BRACKETS SOLD SEPARATELY

COUNTERTOP MADE TO MEASURE

IN SOLID TEAK

Countertop in solid teak D 52,5 x H 4 cm - **Ref. 7015**

TN RECYCLED TEAK

To be ordered with a pair of brackets H 20 x D 52 cm L 60 x D 52,5 x H 4 cm **Ref. 7000** To be ordered with a pair of brackets H 20 x D 52 cm L 90 x D 52,5 x H 4 cm **Ref. 7005** To be ordered with a pair of brackets H 27 x D 52 cm L 120 x D 52,5 x H 4 cm **Ref. 7010**

WALL BRACKETS

UP TO A WIDTH OF 1.20 METRES:



STAINLESS STEEL WALL BRACKET/PAIR D 52 x H 20 cm Ref. 7011



STAINLESS STEEL
WALL BRACKET IN BLACK/PAIR
D 52 x H 20 cm
Ref. 7016



STAINLESS STEEL WALL BRACKET
IN WHITE/PAIR
D 52 x H 20 cm
Ref. 7013

ABOVE A WIDTH OF 1.20 METRES:



STAINLESS STEEL WALL BRACKET/PAIR D 52 x H 27 cm Ref. 7012



STAINLESS STEEL WALL BRACKET IN BLACK/PAIR D 52 x H 27 cm Ref. 7017



STAINLESS STEEL WALL BRACKET
IN WHITE/PAIR
D 52 x H 27 cm
Ref. 7014

Accessories & Storage P106 -113

BENCHES



 $L 60 \times D 30 \times H 45 cm$ **Ref. 2025**



L $100 \times D 30 \times H 45 \text{ cm}$ **Ref. 2026**

COLUMNS



WALL HANGING COLUMN 1 DOOR L 40 x D 34 x H 100 cm

Ref. 1050 OPTION OF LEFT OR RIGHT HAND HINGES



1 DOOR COLUMN L 42.4 × D 40.8 × H 187.8 cm **Ref. 2020**



SHELF L 45 x D 45 x H 200 cm **Ref. 0600**



WALL HANGING COLUMN 2 DOORS L 40 x D 36 x H 180 cm

Ref. 6020 OPTION OF LEFT OR RIGHT HAND HINGES



BASE for Ref. 6020 L 40 x D 36 x H 25 cm **Ref. 6021**

STO-RAGE

STORAGE



L 65 x D 15 x H 25 cm **Ref. 3104**



 $\label{eq:maxL200 x D 15 x H 7 cm} \begin{tabular}{ll} Max L 200 x D 15 x H 7 cm \\ Linear meter \\ \begin{tabular}{ll} Ref. 3100NR \end{tabular}$

STORAGE UNITS



L 61 x D 39,2 x H 86 cm **Ref. 2021**



L 111 x D 39,2 x H 86 cm **Ref. 2021-2**



L 61 x D 39,2 x H 86 cm **Ref. 2022**



L 111 x D 39,2 x H 86 cm **Ref. 2022-2**

COUNTERTOP OPTIONS FOR STORAGE UNITS (LINEAR METRE)



SOLID TEAK D 39,2 x H 3 cm **Ref. 4071P**



BLUESTONE D 39,2 x H 3 cm **Ref. 4073**



EXOTIC BLACK D 39,2 x H 3 cm **Ref. 4075**



ANSTRUDE D 39,2 x H 3 cm **Ref. 4078**



WHITE CARRARA D 39,2 x H 3 cm Ref. 4079

WASHROOM BASIN UNITS







L $40 \times D 20 \times H 10 \text{ cm}$ WALL UNIT

WITHOUT BASIN Ref. 6014

WITH WHITE BASIN Ref. 0004 Drilled hole included

Ref. 6014-1

WITH BLACK BASIN Ref. 0004NM Drilled hole included Ref. 6014-2



L 32,5 x D 27 x H 50 cm WALL MOUNTED UNIT

WITHOUT BASIN Ref. 6015

WITH WHITE BASIN Ref. 0007 drilled hole included

Ref. 6015-1

WITH BLACK BASIN Ref. 0007NM drilled hole included

Ref. 6015-2



L 53 x D 26,5 x H 50 cm WALL MOUNTED UNIT

WITH 1 DOOR

(left hand hinges) but without basin

Ref. 6016

WALL MOUNTED UNIT WITH 1 DOOR (right hand hinges) but without basin

Ref. 6017

WALL MOUNTED UNIT WITH 1 DOOR (left hand hinges) with basin 0033 drilled hole included

Ref. 6016-1

WALL MOUNTED UNIT WITH 1 DOOR (right hand hinges) with basin 0033 drilled hole included

Ref. 6017-1









COUNTERTOL BOT WITHOUT BASIN

Ref. 2016

WITH STONE COUNTERTOP BUT WITHOUT BASIN

Ref. 2016P

WITH A TEAK COUNTERTOP WITH WHITE BASIN Ref. 0015, drilled hole included

Ref. 2016-1

WITH A TEAK COUNTERTOP WITH BLACK BASIN Ref. 0015NM, drilled hole included

Ref. 2016-2

WITH A STONE COUNTERTOP WITH WHITE BASIN Ref. 0015, drilled hole included

Ref. 2016P-1

WITH A STONE COUNTERTOP WITH BLACK BASIN Ref. 0015NM, drilled hole included

Ref. 2016P-2



 $\begin{array}{c} \text{L 40 \times D 40 \times H 13 cm} \\ \text{WALL MOUNTED CORNER} \\ \text{BASIN UNIT} \end{array}$

WITHOUT BASIN

Ref. 2018

WITH WHITE BASIN Ref. 0015 Drilled hole included

Ref. 2018-1

WITH BLACK BASIN Ref. 0015NM Drilled hole included

Ref. 2018-2

Natural teak as per price list. Optional oiled finishes +15%. Accessories & Storage P106 -113



BATHROOM CABINETS






BATHROOM CABINET L 65 x D 16 x H 80 cm Ref. 0032



MIRROR WITH STORAGE L 92 x H 92 x D 15 cm Ref. 0029

MIRRORS

MIRRORS



L 40 x H 70 cm (frame 6 cm) **Ref. 0020** L 101 x H 90 cm (frame 8,5 cm) **Ref. 0023** L 165 x H 90 cm **Ref. 0026**

L 65 x H 90 cm (frame 7,5 cm) **Ref. 0021** L 120 x H 90 cm **Ref. 0024** L 200 x H 100 cm (frame 10 cm) **Ref. 0027**

L 90 x H 90 cm (frame 7,5 cm) **Ref. 0022** L 133 x H 90 cm (frame 8,5 cm) **Ref. 0025**



L $90 \times H 65 \times D 19,5 \text{ cm}$ **Ref. 0030**

THIN FRAMED MIRRORS

L 50 x H 65 cm - **Ref. 0151** L 80 x H 65 cm - **Ref. 0153** L 100 x H 65 cm - **Ref. 0154** L 120 x H 65 cm - **Ref. 0155**





ROUND MIRROR

Ø 50 CM - Ref. 0164

 \varnothing 80 CM - Ref. 0166

Ø 100 CM - Ref. 0167 Ø 120 CM - Ref. 0168

L 80 x H 70 cm **Ref. 0037**



Natural teak as per price list. Optional oiled finishes +15%.

* ALL MIRRORS ARE SUITABLE TO BE
POSITIONED LANDSCAPE OR PORTRAIT

MIRROR LIGHTS

SCREW FIXING,



BRUSHED ALUMINIUM SATIN FINISH 25W - HALOGEN

L 26 cm **Ref. 0040**



POLISHED CHROME 25W - HALOGEN

Ref. 0042



BRUSHED ALUMINIUM MATT FINISH 8W - 90 LEDS

L 50 cm

Ref. 0043

* transformer included



BRUSHED ALUMINIUM MATT FINISH 9W - 108 LEDS

L 60 cm

Ref. 0044

* transformer included

TOWEL RAILS



WALL TOWEL RAIL L 80 x D 20 x H 3/5 cm Ref. 3033



L 50 x D 13 x H 3/5 cm **Ref. 3031**

FAK

ACCES-SORIES

ACCESSORIES



L 44 x D 35,5 x H 16,5 cm - **Ref. 2051** L 49 x D 41 x H 21 cm - **Ref. 2052** L 70 x D 41 x H 21 cm - **Ref. 2053** For Ref. 2012 / 2013 / 2021 / 2022 / 2021-2 / 2022-2



L 44 x D 35,5 x H 16.5 cm **Ref. 2055**





L 17 x D 35,5 x H 16.5 cm **Ref. 2054**

LAUNDRY BASKET

WITH REMOVABLE LINER



L 49,4 x D 49,4 x H 76,5 cm **Ref. 3032**

SHOWER BOARDS



L 60 x D 50 x H 3 cm **Ref. 3034**

Natural teak as per price list. Optional oiled finishes +15%.





116

CERAMIC COUNTERTOP BASINS



122

STONE BASINS



120

CLOAKROOM BASINS, RECESSED & SHALLOW BASINS



123

TAPS

COUNTERTOP BASINS (CERAMIC)



BASIN L 53 x D 42 x H 15,5 cm Ref. 0002 Waste cutout Ref: TD/PDB



RING Ø 42 x H 15,5 cm Ref. 0009 Waste cutout Ref: TD/PDB



ECCLIPSE Ø 53,5/44,5 x H 18/14,5 cm Ref. 0014 Waste cutout Ref: TP/PP





SLIM White L 75,5 x D 44,5 x H 14,5 cm

Ref. 0038

Waste cutout Ref: TD/PDB



TANK
Rear unglazed

L $56 \times D$ 42 x H 11 cm **Ref. 0003** Waste cutout Ref: TP/PP



TANK MATT BLACK

Rear unglazed L 56 x D 42 x H 11 cm **Ref. 0003 NM**

Waste cutout Ref: TP/PP



TANK 2

Rear unglazed L 80 x D 42 x H 11 cm

Ref. 0003-1

Waste cutout Ref: TP/PP



TANK 2 MATT BLACK

Rear unglazed L 80 x D 42 x H 11 cm

Ref. 0003-1 NM

Waste cutout Ref: TP/PP



TANK 3

Rear unglazed Option of 1 central taphole or 2 each side L $110 \times D$ 42 x H 11 cm

Ref. 0003-2

Waste cutout Ref: TP/PP



TANK 3 MATT BLACK

Rear unglazed Option of 1 central taphole or 2 each side L 110 x D 42 x H 11 cm

Ref. 0003-2 NM

Waste cutout Ref: TP/PP

COUNTERTOP BASINS (CERAMIC) WITHOUT OVERFLOW



PETIT CARRÉ L 36,5 x D 36,5 x H 10,5 cm Ref. 0010 Waste cutout Ref: TP/PP



PETIT CARRÉ MATT BLACK $L 36,5 \times D 36,5 \times H 10,5 cm$ Ref. 0010 NM Waste cutout Ref: TP/PP



SPOT 1 Ø 38 cm x H 13 cm white Ref. 0015-1 Waste cutout Ref: TP/PP



SPOT 1 MATT BLACK Ø 38 cm x H 13 cm black Ref. 0015-1NM Waste cutout Ref: TP/PP



RECTANGULAIRE L 53 x D 37 x H 12,5 cm Ref. 0011 Waste cutout Ref: TP/PP



CUP Ø 41,5 x H 12 cm **Ref. 0016** Waste cutout Ref: TP/PP



OVALE L 53,5 x D 41,5 x H 13,5 cm **Ref. 0017** Waste cutout Ref: TP/PP



RONDINARA Ø 41,5 x H 10,5 cm Ref. 0013 Waste cutout Ref: TP/PP



SOLEIL SINGLE Ø 47 x H 18,5 cm Ref. 0008 Waste cutout Ref: TP/PP



TONDO
Ø 46 x H 14 cm
Ref. 0012
Waste cutout Ref: TP/PP



TONDO MATT BLACK Ø 46 x H 14 cm Ref. 0012 NM Waste cutout Ref: TP/PP

CLOAKROOM BASINS



MINI SPOT
Ø 25,5 x H 12 cm
without overflow
Ref. 0004
Cutout basins Ref: TP/PP



MINI SPOT MATT BLACK Ø 25,5 x H 12 cm without overflow Ref. 0004 NM Cutout basins Ref: TP/PP



CUBO
L 30 x D 30 x H28 cm **Ref. 001**Cutout basins Ref: TP/PP



SPOT
Ø 32 x H 13,5 cm
without overflow
Ref. 0015
Cutout basins Ref: TP/PP



SPOT MATT BLACK Ø 32 x H 13,5 cm without overflow **Ref. 0015 NM** Cutout basins Ref: TP/PP



CUBO MATT BLACK L 30 x D 30 x H 28 cm **Ref. 001 NM** Cutout basins Ref: TP/PP



PICCOLO L 32.5 x D 28 x H 10 cm without overflow (rear unglazed) **Ref. 0007** Cutout basins Ref: TP/PP



PICCOLO MATT BLACK
L 32.5 x D 28 x H 10 cm
without overflow
(rear unglazed)
Ref. 0007 NM
Cutout basins Ref: TP/PP



BRIDGE L 53 x D 26,5 x H 14,5 cm with overflow **Ref. 0033** Cutout basins Ref: TP/PP

RECESSED BASINS



RECTANGULARE SOPRAPIANO

L 53 x D 35 cm Recessed basin with overflow **Ref. 0035**

Cutout basin Ref: TD/PDB



SOPRAPIANO

Ø 42 x H 20,5 cm Recessed basin with overflow **Ref. 0019**

Cutout basin Ref: TD/PDB



RECTANGULARE SOTTOPIANO

L $55,5 \times D$ 38,5 cm Undermounted basin with overflow

Ref. 0034

Cutout basin Ref: TD/PDP



SOTTOPIANO

Ø 42 x H 20,5 cm Undermounted basin with overflow

Ref. 0018

Cutout basin Ref: TD/PDP

SHALLOW BASINS WITHOUT OVERFLOW



PURO - OVALE L 65 x D 35 x H 7 cm **Ref. 0039 R** Waste cutout Ref: TP/PP



PURO - RECTANGLE

 $L\,55\,x\,D\,35\,x\,H\,7$ cm

Ref. 0039

L 75 x D 35 x H 7 cm Wall mounted option

Ref. 0039-1

Waste cutout Ref: TD/PDB



STONE BASINS WITHOUT



Ø 38 x H 12 cm **Ref. 0015 PB** Cutout basin Ref. TP/PP



L $36,5 \times D$ $36,5 \times H$ 10,5 cm **Ref. 0010 PN** Cutout basin Ref: TP/PP



L 36,5 x D 36,5 x H 10.5 cm **Ref. 0010 PB** Cutout basin Ref: TP/PP



Ø 46 x H 14 cm **Ref. 0012 PN** Cutout basin Ref: TP/PP



Ø 46 x H 14 cm **Ref. 0012 PB** Cutout basin Ref: TP/PP



L 50 x D 40 x H 12 cm **Ref. 0002 PC** Cutout basin Ref: TP/PP



L 50 x D 40 x H 12 cm **Ref. 0002 PB** Cutout basin Ref: TP/PP



Random sizes 50 x 40 cm **Ref. 0001 PB** Cutout basin Ref: TP/PP



Ø 43 x H 13,5 cm **Ref. 0014 PB** Cutout basin Ref: TP/PP

TAPS

FOR COUNTERTOP BASINS: ORDER EXTENSION L14 WITH TAP L12 WASTE FITTING FOR BASIN WITHOUT OVERFLOW: L11 AND L18



TAP STYLO

EXTENSION STYLO
Height 12 cm
L16



TAPS

Deck mounted tap **L12**

EXTENSIONS

Height 12 cm **L14**

Height 7 cm



MINITEK TAP

BOTTLE TRAP

WASTE FITTINGS

L11 Click Clack waste, unslotted
L11TP Click Clack waste, slotted

L18 Freeflow waste, unslotted



LACQUER FINISH

The white drawer fronts are finished with 4 layers of lacquer polished after each coat to ensure a perfect and highly durable surface.

For regular cleaning do not use abrasive cleaners or sponges particularly those containing acetone, white spirit or solvent. Use a soft cloth or paper towel with warm water wiping in a circular motion before drying.

NATURAL STONE

Line Art combines solid wood with countertops and basins in natural stone. Natural stone is often preferred for its individual appearance and practicality having been treated to prevent any water absorption.

Variations in the colour and veining of these natural stones should not be considered as defects as this is a feature of the charm and unique character of these materials.

We recommend the following:

- Wipe any water splashes after use in order to avoid lime deposits.
- Avoid the use of any acid based products which can be corrosive and cause permanent marking of the stone.

REGULAR MAINTENANCE :

We recommend Lithofin Easy Care which cleans, protects and maintains the appearance of the natural stone.



BLUESTONE



EXOTIC BLACK



WHITE CARRARA



ANSTRUDE









www.finwooddesigns.co.uk

Distribution UK: Finwood Designs Ltd -Oak Farm Stables Beausale WARWICK - CV35 7NZ t: 01926 484037 -

e: info@finwooddesigns.co.uk

